


## REIMAGINING RESIDENTIAL DOOR STANDARDS

Pioneer are the UK's exclusive distributors of the Gerda residential door range, delivering style and performance in equal abundance. Pound for pound, Gerda categorically outclass and outperform any other door. Choose the doors forged with strength, resilience and durability.



# TABLE OF CONTENTS

	2
GERDA® ALTUS	4
DOOR DESIGNS	6
HARDWARE CONFIGURATIONS	10
COLOUR OPTIONS	I
LOCK CYLINDER CONFIGURATIONS	12
LETTERPLATE OPTIONS	12
TECHNICAL DETAILS	13
tedee POWERED BY GERDA®	14
INSPIRATIONAL IMAGERY	15





#### ALUMINIUM DOOR FRAME SOLID / GLAZED DOOR

# U<sub>D</sub> = 0,74 / 0,81 W/m<sup>2</sup>K

RC2

# 



3 hinge guards



Overlay hinges in the color of the door leaf



Roller hinges in the color of the door leaf



Integrated hinges



extra charge

Adjustable keep enables smooth adjustment of the contact force of the door and seals



#### **DOOR THICKNESS**



Aluminum multi-chamber door frame with built-in compensators



An insulated aluminum threshold with a thermal break



Cill, 4 sizes available: 120 mm, 150 mm, 180 mm, 230 mm



tedee smartlock + bridge



AB system Class 6 lock cylinders



K1 – Stainless steel handles with split escutcheon



K2 – Aluminium handles with long escutcheon



5 point hooked or 3 point automatic mortise lock



Handrail



DIMENSIONS



\* Height dimensions shown above exclude cill (27 mm) & extensions but include a low threshold as standard. Altus widths and heights come in increments of 5 mm. Width and height range depends on design of the door.

Residential Doors Manufactured by Gerda. Distributed by Pioneer ALTUS 5





**FA1** PLAIN



FB4B MILLED WITH BLACK INSERTS



FB5 MILLED WITH INOX INSERTS



FB2 MILLED



FB5B MILLED WITH BLACK INSERTS



FE2 FLUSH DECOR\*



FB4 MILLED WITH INOX INSERTS



FC1 MILLED



FE3 FLUSH DECOR\*

6





**GA1** GLAZED



GB1B GLAZED WITH BLACK FRAME



**GB3B** GLAZED WITH BLACK FRAME



GB2 GLAZED WITH INOX FRAME



GC1 GLAZED WITH INOX DECOR



**GA3** GLAZED



**GB2B** GLAZED WITH BLACK FRAME



GC2 GLAZED WITH INOX DECOR



**GB1** GLAZED WITH INOX FRAME



GB3 GLAZED WITH INOX FRAME



GC3 GLAZED WITH INOX DECOR





GD4B GLAZED MILLED WITH BLACK INSERTS





GD2 GLAZED MILLED



GD5 GLAZED MILLED WITH INOX INSERTS





GD3 GLAZED MILLED



GD5B GLAZED MILLED WITH BLACK INSERTS



GE2 GLAZED MILLED



GD4 GLAZED MILLED WITH INOX INSERTS



GD6 GLAZED MILLED WITH INOX INSERTS



GE3 GLAZED MILLED

ALTUS Residential Doors Manufactured by Gerda. Distributed by Pioneer

8



GE4 GLAZED MILLED WITH INOX INSERTS



GE6 GLAZED MILLED WITH INOX INSERTS



GF3 GLAZED WITH FLUSH DECOR\*



GE4B GLAZED MILLED WITH BLACK INSERTS



GE6B GLAZED MILLED WITH BLACK INSERTS



GH1 GLAZED MILLED



GE5 GLAZED MILLED WITH INOX INSERTS



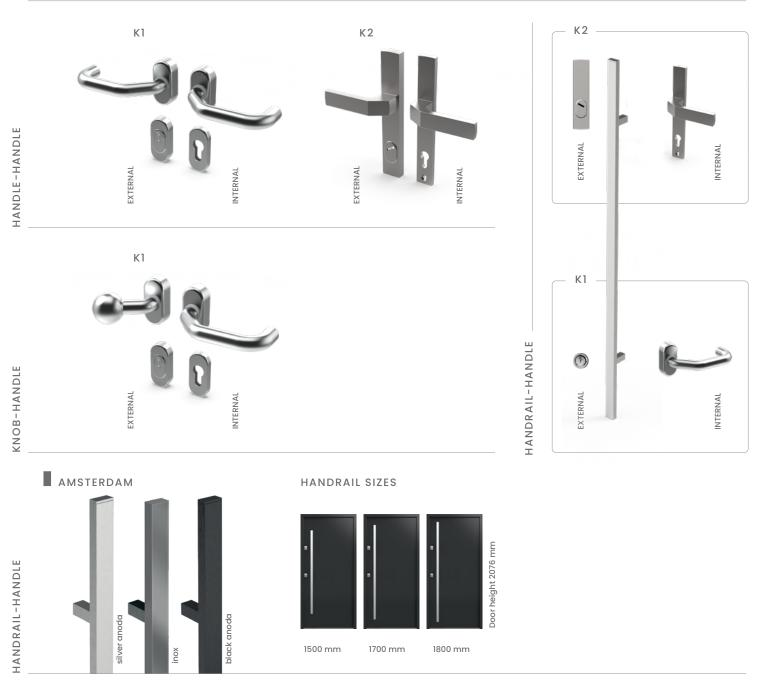
GF1 GLAZED WITH FLUSH DECOR\*



GE5B GLAZED MILLED WITH BLACK INSERTS



GF2 GLAZED WITH FLUSH DECOR\*

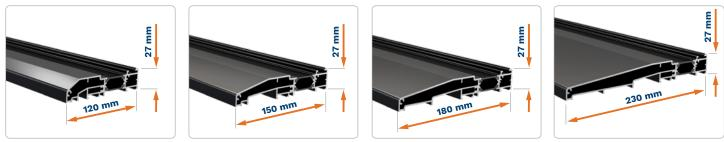


# HARDWARE COLOURS



# **CILL OPTIONS**

Cills with thermal compensation available in door colour.



## **DOOR COLOURS**




## **DECOR COLOURS**




## **INSERT COLOURS**



## **GLASS COLOURS**







2 X INSTALLER'S KEY SINGLE KEY SYSTEM - ONE KEY OPERATES MAIN AND ADDITIONAL LOCK. INSTALLER'S KEY "A" OPERATES THE CYLINDER UNTIL "B" KEY IS USED BY END USER.



5 x END USER'S KEYS

SINGLE KEY SYSTEM – ONE KEY OPERATES MAIN AND ADDITIONAL LOCK.

USE OF "B" KEY DEACTIVATES INSTALLER'S KEYS. A SEALED OPAQUE BAG INCLUDES SET OF "B" KEYS AND CODE CARD.

# 

#### SIDE LIGHT

SIDE & TOP LIGHTS

WIDTH	300 - 700 mm
HEIGHT	up to 2400 mm

TOP LIGHT	
WIDTH	up to 2650 mm
HEIGHT	300-500 mm

Widths and heights come in increments of 5 mm.

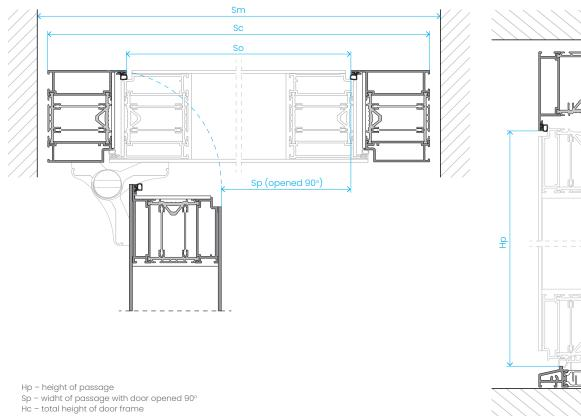
In order to calculate the dimensions of the mounting hole for a set of doors fit with a side light, the external dimension of the selected side light must be added to the external dimensions of the door and clearance must be kept.

#### Horizontal cross-section

Vertical cross-section

Ę £

T



- Sc total width of door frame
- $\rm Hm$  recommended height of mounting hole from the "0" level  $\rm Sm$  recommended width of mounting hole
- So width of passage of the door frame

ALTUS Sizes - increments of 5 mm (with overlay, roller or integrated hinges)

Size	Нс	Sc	Нр	Sp	So	Hm*	Sm**
min.	2000 mm	970 mm	1904 mm	726 mm	818 mm	2010 mm	990 mm
max.	2400 mm	1250 mm	2304 mm	1006 mm	1098 mm	2410 mm	1270 mm

\* includes a clearance of 10 mm in height \*\* includes a clearance of 10 mm on sides









## TURN YOUR SMARTPHONE INTO A SMART DOOR LOCK

#### **OPEN DOORS WITH YOUR SMARTPHONE**

Open and close doors and monitor door lock status from any place around the world. With the automatic opening feature, you don't need to take your phone out from your purse or pocket. The lock will detect your presence and let you in. The self-locking feature works based on the same principle.


#### HIGH-PERFORMANCE BATTERY

Gerda engineers, in collaboration with the South Korean Research Institute, have developed a small dedicated high-performance battery. It powers the mechanism for six months of operation. And when in need of recharging, the lock will let you know an you can charge the battery overnight.


#### **SAFETY WARRANTY**

The lock actuating mechanism is an innovative, patented design developed by Gerda engineers. The software was created by Tedee IoT experts. An intuitive app lets you keep track of who and when has locked or unlocked the door. It also offers a virtual key allocation feature.


## FEATURES & BENEFITS



ANTI-BURGLARY TUMBLER LOCK INSERT. NEW LOCK INSERT DESIGN SECURED AGAINST 'LOCK BUMPING', WITH EFFECTIVE DRILL OPENING PROTECTION. SLIDE THE LOCK ONTO A GERDA INSERT, ADJUST THE LOCK POSITION AND SECURE IT WITH ONE BOLT. INSTALLATION TAKES NO MORE THAN TWO MINUTES. INSPECT TO SEE WHETHER THE BOLTS SLIDE UPON TURNING THE KNOB. DOWNLOAD THE TEDEE APP FROM APPLE STORE OR GOOGLE PLAY. SIGN UP AND ACTIVATE YOUR BLUETOOTH, LOCATION SERVICE AND INTERNET ACCESS. ADD YOUR LOCK AND ENTER THE ACTIVATION CODE. FIND A FREE POWER SOCKET NEXT TO THE TEDEE LOCK AND PLUG THE BRIDGE IN. THIS WILL ENABLE YOU TO CONTROL THE LOCK OVER THE INTERNET FROM WHEREVER YOU ARE.















www.gerdadoors.co.uk sales@gerdadoors.co.uk



DISTRIBUTORS OF GERDA® RESIDENTIAL DOORS